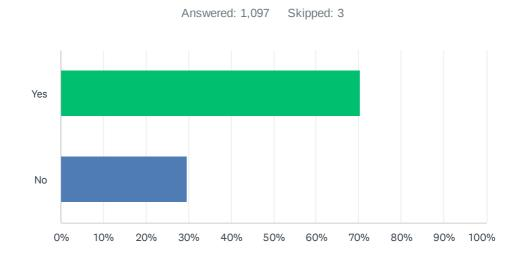
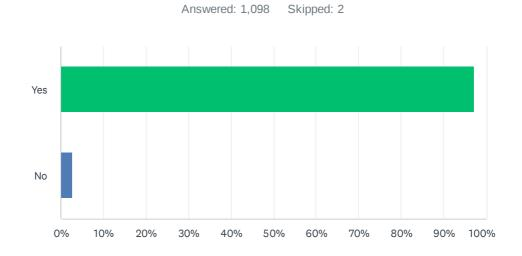
Q1 Have you heard about the proposed Troon Community Water Sports Hub?



ANSWER CHOICES	RESPONSES	
Yes	70.37%	772
No	29.63%	325
TOTAL	-	1,097

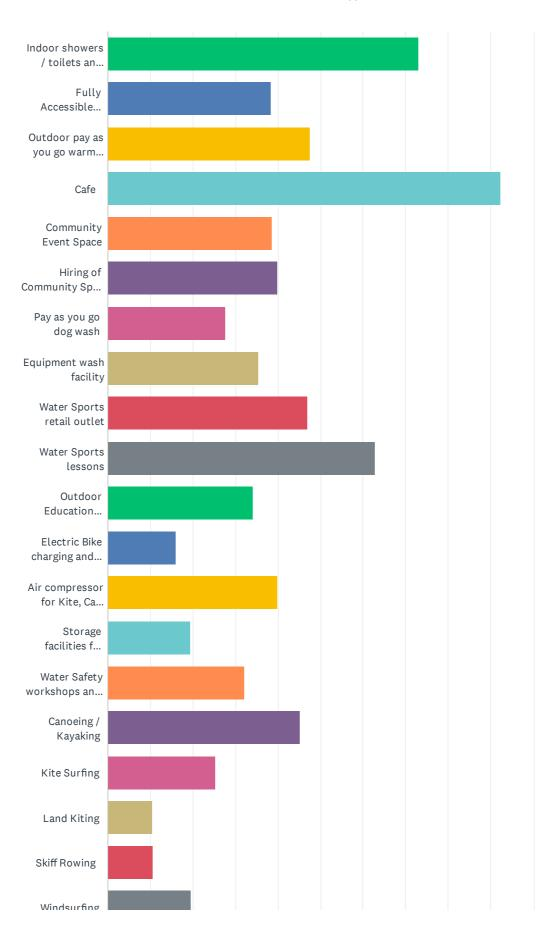
Q2 Would you use a Community Hub and Beach side Cafe on Troon's North Shore?



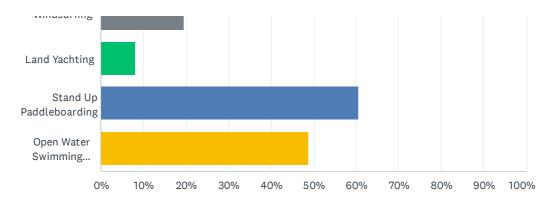
ANSWER CHOICES	RESPONSES	
Yes	97.27%	1,068
No	2.73%	30
TOTAL		1,098

Q3 The new Hub hopes to provide the following facilities and activities. If available please select one or more which you think you may use.





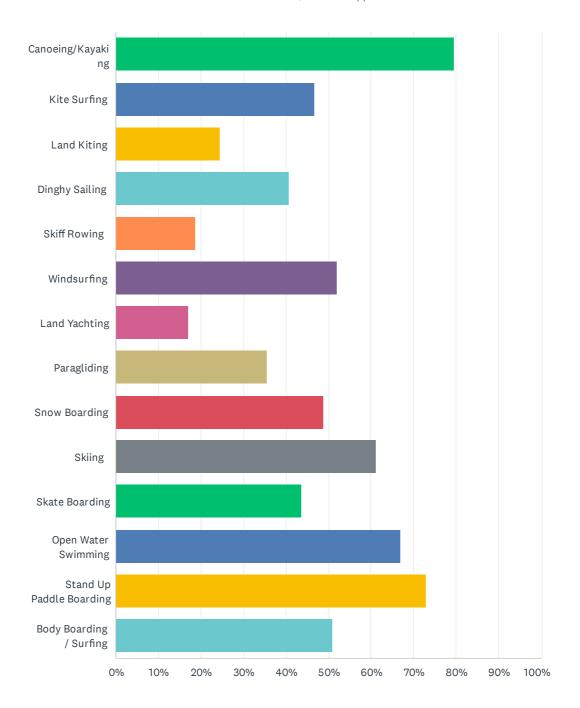
Troon Water Sports Hub Community Survey



ANSWER CHOICES	RESPO	NSES
Indoor showers / toilets and changing facilities	73.11%	791
Fully Accessible changing places	38.35%	415
Outdoor pay as you go warm showers	47.60%	515
Cafe	92.42%	1,000
Community Event Space	38.54%	417
Hiring of Community Space for Birthdays, Parent & Child groups, Outdoor Nursery meeting point, Club meetings etc	39.93%	432
Pay as you go dog wash	27.63%	299
Equipment wash facility	35.30%	382
Water Sports retail outlet	46.86%	507
Water Sports lessons	62.94%	681
Outdoor Education lessons	34.10%	369
Electric Bike charging and basic maintenance facilities	15.90%	172
Air compressor for Kite, Canoe and SUP inflating	39.93%	432
Storage facilities for sports equipment	19.41%	210
Water Safety workshops and talks	32.26%	349
Canoeing / Kayaking	45.19%	489
Kite Surfing	25.32%	274
Land Kiting	10.44%	113
Skiff Rowing	10.63%	115
Windsurfing	19.69%	213
Land Yachting	8.13%	88
Stand Up Paddleboarding	60.54%	655
Open Water Swimming sessions	48.80%	528
Total Respondents: 1,082		

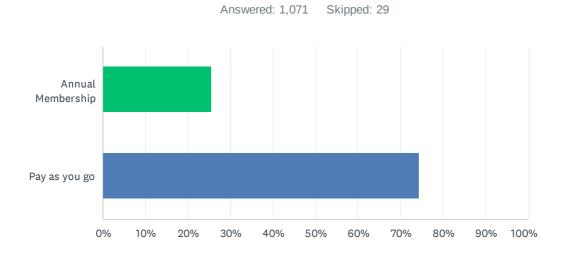
Q4 Have you ever heard of or participated in the following sports/activities?

Answered: 1,026 Skipped: 74



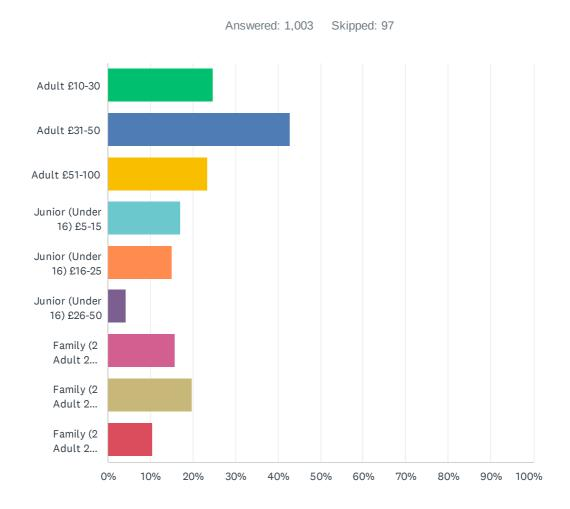
ANSWER CHOICES	RESPONSES	
Canoeing/Kayaking	79.63%	817
Kite Surfing	46.78%	480
Land Kiting	24.56%	252
Dinghy Sailing	40.64%	417
Skiff Rowing	18.71%	192
Windsurfing	52.05%	534
Land Yachting	16.96%	174
Paragliding	35.67%	366
Snow Boarding	48.83%	501
Skiing	61.21%	628
Skate Boarding	43.66%	448
Open Water Swimming	67.06%	688
Stand Up Paddle Boarding	73.00%	749
Body Boarding / Surfing	50.88%	522
Total Respondents: 1,026		

Q5 Would you prefer an annual membership scheme that includes access to all services such as indoor changing or would you prefer pay as you go access for more infrequent use?



ANSWER CHOICES	RESPONSES	
Annual Membership	25.49%	273
Pay as you go	74.51%	798
TOTAL		1,071

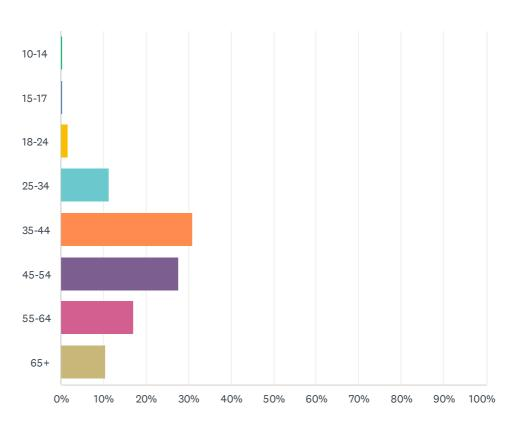
Q6 How much would you expect to pay for the following Annual Membership that would provide unlimited access to indoor hot showers and changing facilities, and possible discounts on food/drinks and other services.



ANSWER CHOICES	RESPONSES	
Adult £10-30	24.83%	249
Adult £31-50	42.77%	429
Adult £51-100	23.43%	235
Junior (Under 16) £5-15	17.05%	171
Junior (Under 16) £16-25	15.05%	151
Junior (Under 16) £26-50	4.19%	42
Family (2 Adult 2 Children) £25-60	15.85%	159
Family (2 Adult 2 Children) £61-90	19.84%	199
Family (2 Adult 2 Children) £91-120	10.47%	105
Total Respondents: 1,003		

Q7 What age are you?

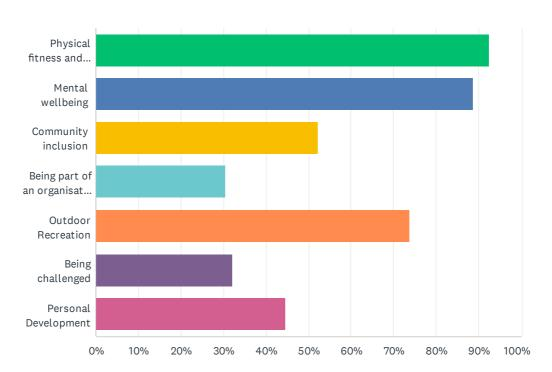
Answered: 1,091 Skipped: 9



ANSWER CHOICES	RESPONSES
10-14	0.37% 4
15-17	0.46% 5
18-24	1.74% 19
25-34	11.27% 123
35-44	30.89% 337
45-54	27.68% 302
55-64	17.05% 186
65+	10.54% 115
TOTAL	1,091

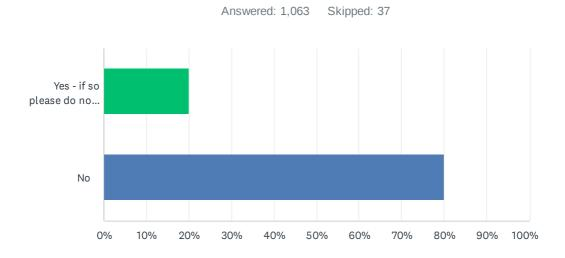
Q8 What health and wellbeing aims are important to you?






ANSWER CHOICES	RESPONSES	
Physical fitness and wellbeing	92.56%	1,007
Mental wellbeing	88.69%	965
Community inclusion	52.30%	569
Being part of an organisation or team	30.42%	331
Outdoor Recreation	73.81%	803
Being challenged	32.26%	351
Personal Development	44.58%	485
Total Respondents: 1,088		

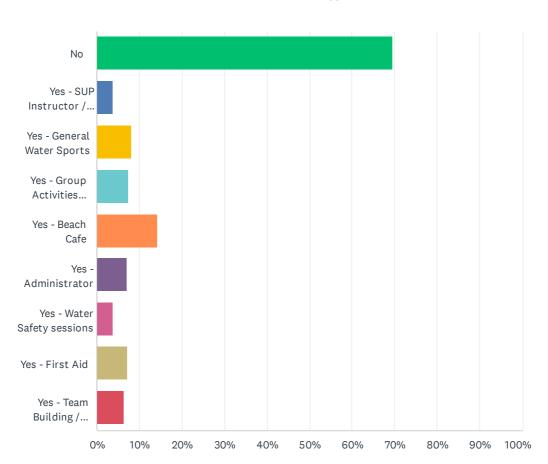
Q9 Are you a member of a club or organisation that would be interested in using a community space on Troon's North Shorefront?



ANSWER CHOICES	RESPONSES	
Yes - if so please do not hesitate to get in touch via our facebook page.	20.04%	213
No	79.96%	850
TOTAL		1,063

Q10 Would you be interested in volunteering to support the Water Sports Hub?





ANSWER CHOICES	RESPONSES	
No	69.60%	689
Yes - SUP Instructor / Assistant	3.94%	39
Yes - General Water Sports	8.18%	81
Yes - Group Activities Support	7.47%	74
Yes - Beach Cafe	14.24%	141
Yes - Administrator	7.07%	70
Yes - Water Safety sessions	3.74%	37
Yes - First Aid	7.17%	71
Yes - Team Building / Games	6.36%	63
Total Respondents: 990		